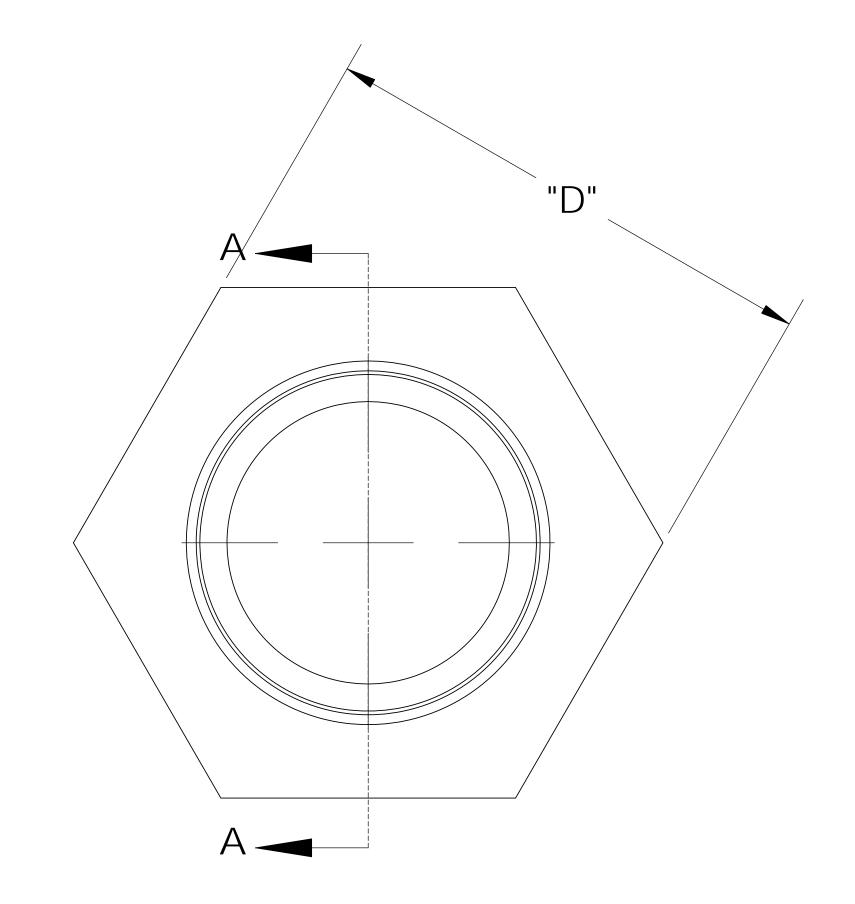
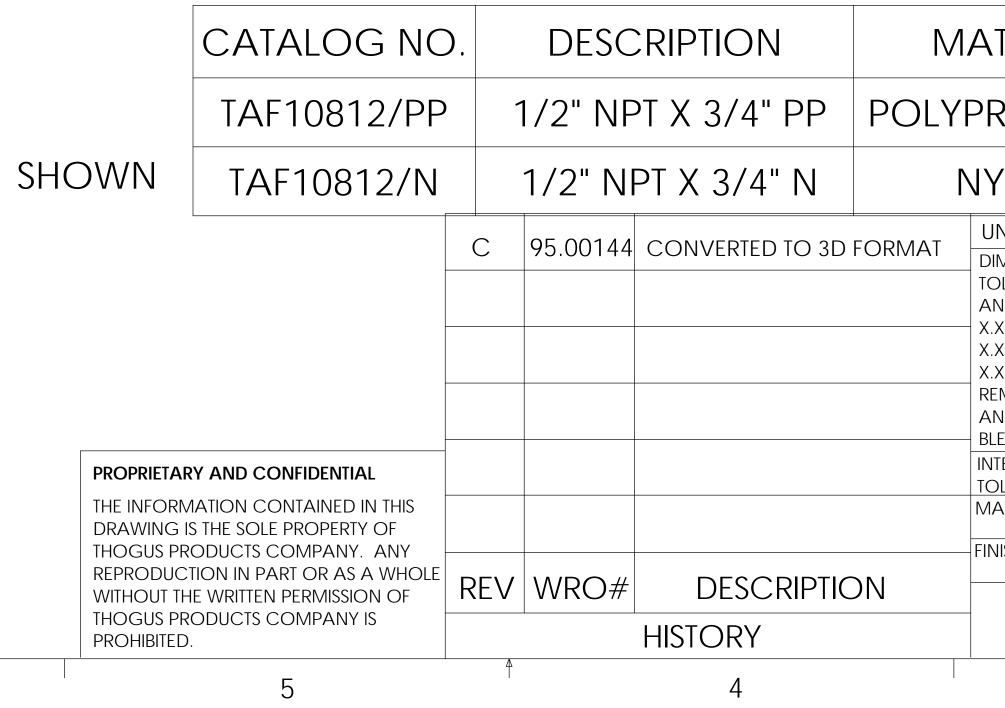


6	5	4	
		w .	

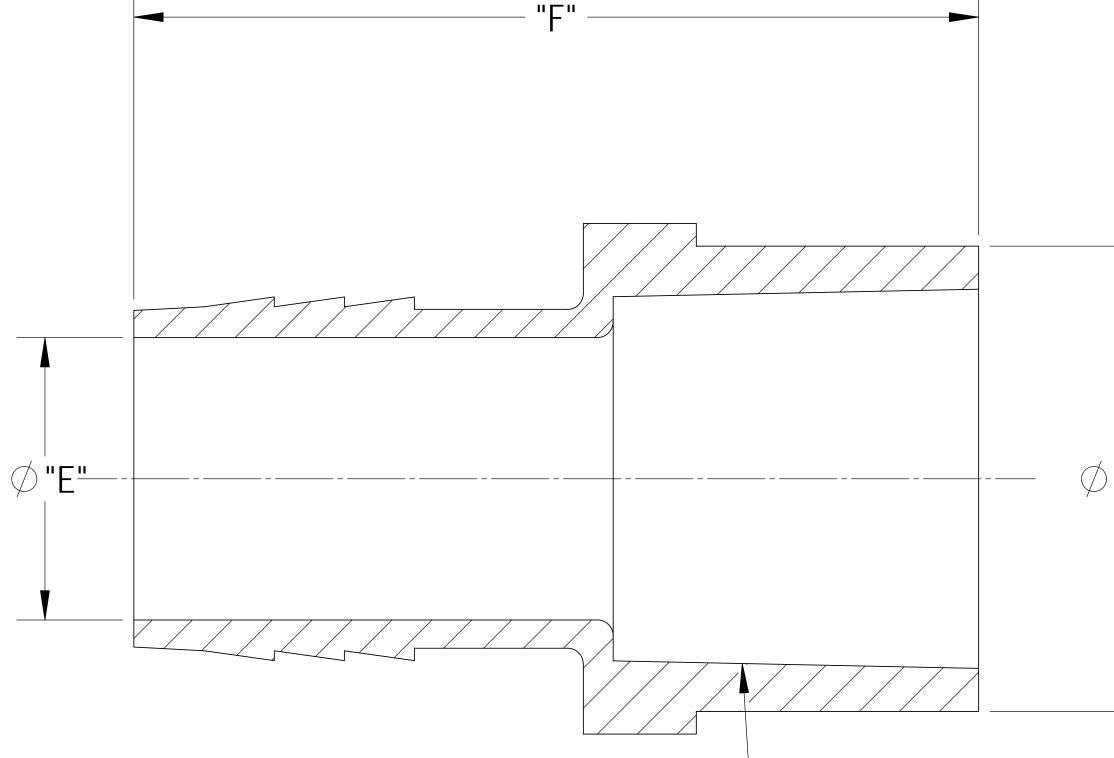
UNCONTROLLED IF PRINTED; CONTROLLED DOCUMENT LOCATED IN IQMS DOCUMENT CONTROL





∅"C"

\_\_\_\_



SECTION A-A

FEMALE 1/2"-14 NPT

			T											
ATERIAL	DIM	"A" DIM "		"B"   C		IM "C"	DIM	1 "D"	DIM "E"	dim "F	" C	JIV		
ROPYLENE	.86	5	.735	.735		.795	1.	12	.615	1.84		1.		
YLON	.87	5	5.750		.805		1.	13	.625	1.87		1.		
INLESS OTHERWISE SPECIFIED:			NAN		ЛЕ	DATE	-							
DIMENSIONS ARE IN INCHES TOLERANCES: ANGULAR: ±0.5° X.X = ± 0.1 X.XX = ± 0.05 X.XXX = ± 0.015 REMOVE ALL SHARP EDGES AND BURRS BLEND ALL RADII TO 0.01IN NTERPRET GEOMETRIC TOLERANCING PER: ANSI Y 14.5 1994		DRAW	/N	JRI	M	05/24/11								
		CHEC	KED	KD		5/24/11		Thogus You think it, we can make it						
		ENG APPR.				xx/xx/xx		33490 PIN OAK, AVON LAKE, OH 4						
		MFG APPR.				XX/XX/XX								
		Q.A.						NPT FEMALE X 3/4						
						BARB ADAPTER								
MATERIAL: PP, N	14.5 1994	-					SIZE	DWG	G. NO.					
INISH: NA						R								
THIRD ANGLE PROJEC	CTION:	-					D		TAF1C					
	DO NOT SCALE DRAWING			SCALE: 2:1 MASS: SH			SHEE	T 1						
3	2				1									

